LED Spotlights

MEIKEE®

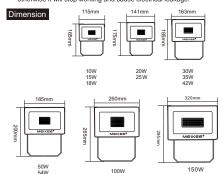
MEIKEE LED Spotlights

Thank you for purchasing MEIKEE products. To ensure a perfect shopping experience, please follow the instructions for installation and commissioning.

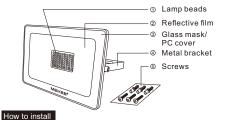
If you have any questions about our products, please contact our customer service, our after-sales team will contact you at the first time, and resolve any questions about the products.

Installation guide

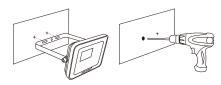
- Please check the product carefully before installation. If there is any parts damaged or missing, please contact us for a replacement as soon as possible.
- 2. Install the lamp at a place that can bear the weight of the lamp, and turn off the power before wiring and installation.
- 3. To ensure the lamps work normally, please match the voltage marked
- To avoid the hurt caused by the electric leakage of the lamp, please do not remodel the lamp at will.
- The IP rating of this lamp is IP66, it cannot be immersed in water, otherwise it will stop working and cause electrical leakage.



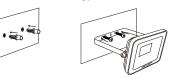
Component and structure diagrams



Step 1 Drill two mounting holes according to the distance of the screw holes on the bracket.



Step 2 Put expansion screws in the prepared mounting holes, then place the bracket in the mounting position and fix with screws.



Step 3 Adjust the direction of the light according to your needs.



Step 4 Connect the wires.



Routine maintenance

- 1. To ensure better lighting, please clean the fixtures regularly.
- 2. Before maintenance, make sure the power is disconnected.
- 3. To avoid damage of the lamp, please do not clean it with chemicals.

En





En



En



En

Parameter

| Model | Power | Input voltage | | | | | | | | | |
|--------|-------|---------------|-----------|-----------|-------------------|-------|---------------------|----------------|-----|-----------|----------|
| | | JP | US | EU | Color temperature | Lumen | Installation height | Lighting range | CRI | IP rating | Та |
| FLA010 | 10W | 100V/60HZ | 120V/60HZ | 230V/50HZ | 3000K/5000K/6500K | 1000 | 2. 5-3. 5M | 3-4M | >70 | IP66 | -25-40°C |
| FLA015 | 15W | 100V/60HZ | 120V/60HZ | 230V/50HZ | 3000K/5000K/6500K | 1500 | 2. 5-3. 5M | 3-4M | >70 | IP66 | -25-40°C |
| FLA020 | 20W | 100V/60HZ | 120V/60HZ | 230V/50HZ | 3000K/5000K/6500K | 2000 | 3-5M | 3-4M | >70 | IP66 | -25-40°C |
| FLA025 | 25W | 100V/60HZ | 120V/60HZ | 230V/50HZ | 3000K/5000K/6500K | 2500 | 3. 5-5M | 3-4M | >70 | IP66 | -25-40°C |
| FLA030 | 30W | 100V/60HZ | 120V/60HZ | 230V/50HZ | 3000K/5000K/6500K | 3000 | 3. 5-5M | 4-6M | >70 | IP66 | -25-40°C |
| FLA035 | 35W | 100V/60HZ | 120V/60HZ | 230V/50HZ | 3000K/5000K/6500K | 3500 | 3. 5-5M | 4-6M | >70 | IP66 | -25-40°C |
| FLA050 | 50W | 100V/60HZ | 120V/60HZ | 230V/50HZ | 3000K/5000K/6500K | 5000 | 5-7M | 6-8M | >70 | IP66 | -25-40°C |
| FLA054 | 54W | 100V/60HZ | 120V/60HZ | 230V/50HZ | 3000K/5000K/6500K | 5400 | 5-7M | 6-8M | >70 | IP66 | -25-40°C |
| FLA060 | 60W | 100V/60HZ | 120V/60HZ | 230V/50HZ | 3000K/5000K/6500K | 6000 | 5-7M | 6-8M | >70 | IP66 | -25-40°C |
| FLA100 | 100W | 100V/60HZ | 120V/60HZ | 230V/50HZ | 3000K/5000K/6500K | 10000 | 7-10M | 10-12M | >70 | IP66 | -25-40°C |
| FLA150 | 150W | 100V/60HZ | 120V/60HZ | 230V/50HZ | 3000K/5000K/6500K | 15000 | 10-12M | 10-12M | >70 | IP66 | -25-40°C |

MEIKEE

EC REP

C&E Connection E-Commerce (DE) GmbH

Zum Linnegraben 20, 65933, Frankfurt am Main, Germany E-mail:info@ce-connection.de Tel:+49 (069) 27246648

Manufacturer: Shenzhen Oumeike Lighting Technology Co., Ltd.

Address: No. 19-20, Anye Road, Yuanshan Street, Longgang District, Shenzhen, Guangdong, China (+86 0755-28608199)

Contact: meikee@meikeelighting.com

Website: http://www.meikeelighting.com







